



There's more to smart than before!

Truly Eco Friendly & Energy Saving

LED Light

TERMS & CONDITIONS:

- All Items will be Supplied in Standard packing only.
 Product images are for illustrative purposes only and
- may differ from the actual product

 All disputes subject to Delhi jurisdiction

Klick Electrical Industries Unit-II

62, Rama Road, Industrial Area, New Delhi -110015

Customer care - 9811385356 Email ID : klick_cables@yahoo.com Website: www.klickelectricals.in

DEALER / DISTRIBUTOR











- INDUSTRIAL
- COMMERCIAL
- OUTDOOR








Page No. Items Glamour LED Slim Panel Light (Alum.) 02 Glamour LED Surface Panel Light (Alum.) 03 Spectra LED Panel (PC) 04 Spectra LED Surface Ring (PC) 05 Deep Junction LED Light 06 Down LED Light 07-08 Down LED Light Striker & Sky Spot Light 09 Vista COB Down Light 10 Phantom LED Surface Light 11 Track LED Light 12 Nova T-Bulb 13 Aristo Plus Tube Light 14 Victor LED Bulb 15 Venus AC/DC Bulb & Emergency Tube Light 16 Flora Slim Flood Light 17-18 Maxx Plus LED Street Light 19 High Bay Light 20

Outdoor Garden Lights



WHO WE ARE..?

Klick offers is home to a wide variety of energy efficient lighting solutions with hand-crafted perfection. Our energy efficient and eccentric spectrum lighting products provide extraordinary effects and avoid hefty bills.

Our aim is to understand and fulfil your lighting needs with our state of the art lighting products and move a step closer to achieving affordable lighting across India. Klick envisions to be a part of your day to day life by offering advanced lighting solutions ranging from residential, commercial to outdoor.

Our RoHS-compliant products are designed to protect homes and lives from electrical risks. This allows KLICK to focus on its main goal of developing energy-efficient lighting solutions while also lowering customers' energy bills and decreasing environmental impact. Discover the future of lighting with us.

Applications

Supermarkets & Shopping Malls, Hotel Lighting, Office & School, Garden Lamp, Home Decor Lights



21

for more comfortable Lights



Glamour LED Surface Panel (Aluminium)







Product Code	KL 01	KL 02	KL 03	
Input Power	8w	15w	22w	
Length/Dia	120mm	170mm	225mm	
Breath	120mm	170mm	225mm	
Height	25mm	25mm	25mm	
Cut Out	100mm	150mm	200mm	
Lumens	≥800	≥1500	≥2200	
Input Voltage		110-300V AC 50Hz		
Power Factor	0.95			
Colour Temperature	2700K-6500K			
CRI	≥85			
Beam Angle	120°			
Operating Temperature		$\{-20 \text{ to } +60^{\circ}\text{C}\}$		



Product Code	KL 04	KL 05	KL 06		
Input Power	8w	15w	22w		
Length/Dia	120mm	170mm	225mm		
Breath	120mm	170mm	225mm		
Height	35mm	35mm	38mm		
Cut Out	100mm	150mm	200mm		
Lumens	≥800	≥1500	≥2200		
Input Voltage		110-300V AC 50Hz			
Power Factor	0.95				
Colour Temperature	2700K-6500K				
CRI	≥85				
Beam Angle	120°				
Operating Temperature	$\{-20 \text{ to } +60^{\circ}\text{C}\}$				
·	· · · · · · · · · · · · · · · · · · ·				

Spectra Surface Ring (PC)







Product Code	KL 07	KL 08	KL 09	KL 10	
Input Power	4w	8w	15w	22w	
Outer Size	70mm	115mm	165mm	220mm	
Cut Out	90mm	100mm	150mm	90mm	
Height	40mm	40mm	40mm	200mm	
Lumens	≥400	≥800	≥1500	≥2200	
Input Voltage	110-300V AC 50Hz				
Power Factor	0.95				
Colour Temperature	2700K-6500K				
CRI	≥85				
Beam Angle	120°				
Operating Temperature		{-20 t	o +60°C}		
· · · · · · · · · · · · · · · · · · ·	·				



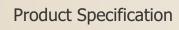


Product Code	KL 11	KL 12	KL 13	KL 14
Input Power	4w	8w	15w	22w
Outer Size	70mm	115mm	165mm	220mm
Cut Out	90mm	100mm	150mm	90mm
Height	40mm	40mm	40mm	200mm

Down LED Light







Product Code	KL 15	KL 16	KL 17	KL 18	
Input Power	3w Hexa	6w Hexa	6w Aura	16w Aura	
Outer Size	80mm	115mm	80mm	135mm	
Cut Out	45mm	80mm	45mm	45mm	
Height	45mm	72mm	60mm	70mm	
Lumens	≥300	≥600	≥600	≥1600	
Input Voltage	110-300V AC 50Hz				
Power Factor	0.95				
Colour Temperature	2700K-6500K				
CRI	≥85				
Beam Angle	45°-120°				
Operating Temperature		{-20 t	o +60°C}		



KL 19	KL 20	KL 21	KL 22
7w Liva Plus	6w Euro	3w Crysta	6w Crysto
110mm	110mm	80mm	110mm
70mm	70mm	45mm	70mm
45mm	45mm	45mm	45mm
≥700	≥600	≥300	≥700
110-300V AC 50Hz			
0.95			
2700K-6500K			
≥85			
60°			
$\{-20 \text{ to } +60^{\circ}\text{C}\}$			
	7w Liva Plus 110mm 70mm 45mm	7w Liva Plus 6w Euro 110mm 110mm 70mm 70mm 45mm 45mm ≥700 ≥600 110-300V 0. 2700K ≥ 60	7w Liva Plus 6w Euro 3w Crysta 110mm 110mm 80mm 70mm 70mm 45mm 45mm 45mm 45mm ≥700 ≥600 ≥300 110-300V AC 50Hz 0.95 2700K-6500K ≥85 60°

Down LED Light Striker & Sky Spot Light







Product Specification

Product Code	KL 23	KL 24	KL 25	
Input Power	9w Bolt	6w Blaze	6w Flare	
Outer Size	110mm	90mm	90mm	
Cutout Size	70mm	74mm	74mm	
Height	40mm	22mm	22mm	
Lumens	≥900	≥600	≥600	
Input Voltage	110-280V AC 50Hz			
Power Factor	0.95			
Colour Temperature	2700K-6500K			
CRI	≥85			
Beam Angle	40°			
Operating Temperature		$\{-20 \text{ to } +60^{\circ}\text{C}\}$		

Product Code	KL 26	KL 27	KL 28	KL 29	
Input Power	3w Stricker	5w Stricker	5w Stricker Plus	2w Sky	
Outer Size	68mm	68mm	61mm	-	
Cutout Size	68mm	68mm	61mm	-	
Height	13mm	13mm	150mm	-	
Lumens	≥300	≥500	≥300	≥200	
Input Voltage		110-300V AC 50Hz			
Power Factor		0.95			
Colour Temperature		2700K-6500K			
CRI		≥85			
Beam Angle		60° / 40°			
Operating Temperature		$\{-20 \text{ to } +60^{\circ}\text{C}\}$			
					

Phantom LED Surface







Product Specification

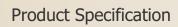
Product Code	KL 30	KL 31	KL 32	
Input Power	7w	12w	15w	
Outer Size	115mm	145mm	180mm	
Cutout Size	95mm	130mm	160mm	
Height	65mm	85mm	95mm	
Lumens	≥1000	≥2000	≥3000	
Beam Angle	30°	30°	30°	
Input Voltage	110-300V AC 50Hz			
Power Factor	0.95			
Colour Temperature	3000K-4000K-6500K			
CRI	≥85%			
Protections		Surge uptp 2.5 KV True-Isolated		

Product Code	KL 33	KL 34	
Input Power	6w	15w	
Outer Size	80mm	135mm	
Height	40mm	40mm	
Lumens	≥600	≥1500	
Input Voltage	85-280V AC 50Hz		
Power Factor	0.95		
Colour Temperature	2700K-6500K		
CRI	≥85		
Beam Angle	120°		
Operating Temperature	{-20 to +60°C}		

Nova T-Bulb







Product Code	KL 35 KL 36		
Input Power	20w	30w	
Lumens	≥2000	≥3000	
Input Voltage	85-280V AC 50Hz		
Power Factor	0.95		
Colour Temperature	2700K-6500K		
CRI	≥85		
Beam Angle	120°		
Operating Temperature	{-20 to +60°C}		

Product Code	KL 37 KL 38 KL 39				
Input Power	10w 20w 30w				
Lumens	≥100	≥200	≥300		
Input Voltage	110-280V AC 50Hz				
Power Factor	0.95				
Colour Temperature	2700K-6500K				
CRI	≥85				
Operating Temperature	$\{-20 \text{ to } +60^{\circ}\text{C}\}$				

Victor LED Bulb





Product 9	Specification
-----------	---------------

Product Code	KL 40	KL 41		
Input Power	12w	20w		
Outer Size	570mm	1130mm		
Cutout Size	35mm	35mm		
Height	20mm	20mm		
Lumens/Watt	≥100	≥200		
Input Voltage	110-280V AC 50Hz			
Power Factor	0.95			
Colour Temperature	2700K-6500K			
CRI	≥85			
Operating Temperature	{-20 to	+60°C}		



Product Code	KL 42	KL 43	KL 44	KL 45	KL 46	KL 47	KL 48
Input Power	9w	12w	15w	20w	25w	36w	50w
Length/Dia	55mm	65mm	65mm	75mm	75mm	90mm	90mm
Height	100mm	120mm	120mm	135mm	135mm	180mm	180mm
Lumens/Watt	≥900	≥1200	≥1500	≥2000	≥2500	≥3600	≥5000
Beam Angle	180°						
Input Voltage	110-280V AC 50Hz						
Power Factor	≥0.95						
Colour Temperature	2700K-6500K						
CRI	≥85						



Product Specification

Product Code	KL 49	KL 50	KL 51		
Input Power	9w	15w	12w Emer. Tube Light		
Height	50mm	50mm	570m		
Length	120mm	120mm	35mm		
Width	120mm	120mm	20mm		
Shape	Standard	Standard	Standard		
Сар Туре	B22	B22	B22		
Included Components	Battery Included	Battery Included	Battery Included		
Lumens	≥900	≥1500	≥1200		
Input Voltage	85-280V AC 50Hz				
Power Factor		0.95			
Colour Temperature	2700K-6500K				
CRI	≥85				
Beam Angle	120°				
Operating Temperature	{-20 to +60°C}				



Outdoor Lights

Outdoor surroundings are beautified by us for welcome gatherings,

Now classy shapes adom lights meant not only to enchant but to add elegance to occasions.

Maxx Plus LED Street Light







Product Specification

Product Code	KL 52	KL 53	KL 54	KL 55	KL 56	KL 57	
Input Power	20w	30w	50w	100w	150w	200w	
Dimension	195x170x60mm	195x170x60mm	235x200x67mm	285x250x70mm	345x310x80mm	430x330x180mm	
Lumens	≥200	≥300	≥500	≥1000	≥1500	≥2000	
CCT (K)		3000K,4000K,6000K					
Driver	Inbuilt						
Power Factor	>0.90						
CRI	≥0.80						
Beam Angle	60°						
Material	Aluminium Casting						
Operating Voltage	85-300 AC						
Over Volt. Shut Down	85-270 AC						
Surge Protection	Upto 5.5 KVA						

Product Code	KL 58	KL 59	KL 60	KL 61	KL 62	
Input Power	20w	30w	50w	70w	100w	
Dimension	325x110x55mm	385x150x60mm	395x190x65mm	395x190x65mm	475x240x90mm	
Lumens	≥200	≥300	≥500	≥700	≥1000	
CCT (K)			3000K,4000K,6000K			
Driver			Inbuilt			
Power Factor		>0.90				
CRI	≥0.80					
Beam Angle	120°					
Material		Aluminium Casting				
Operating Voltage			85-300 AC			
Over Volt. Shut Down	85-270 AC					
Surge Protection			Upto 5.5 KVA			

Outdoor Garden Lights





Product Specification

Product Code	KL 63	KL 64 KL 65		
Input Power	100w	150w	200w	
Outer Dia	380mm	380mm	430mm	
Depth	180mm	180mm	240mm	
Lumens	≥1000	≥1500	≥2000	
CCT (K)	3000K,4000K,6000K			
Power Factor	>0.90			
CRI	≥0.80			
Material	Aluminium Casting			
Operating Voltage	85-300 AC			
Over Volt. Shut Down	85-270 AC			
Surge Protection	Upto 5.5 KVA			



Half K Light

Product Code Watt Colour

CW, NW, WW

Cylinder Light Product Code Watt Colour

KL 67 3W+3W, 5W+5W CW, NW, WW

Spike Light

KL 68 **Product Code** Watt Colour

7W, 12W CW, NW, WW



Foot Light

KL 69 Product Code Watt 6W

KL 66

3W, 5W

Colour CW, NW, WW



K Light

KL 70 Product Code

3W+3W, 5W+5W Watt Colour CW, NW, WW